NBER WORKING PAPER SERIES

SHIFTING MANDATES: THE FEDERAL RESERVE'S FIRST CENTENNIAL

Carmen M. Reinhart Kenneth S. Rogoff

Working Paper 18888 http://www.nber.org/papers/w18888

NATIONAL BUREAU OF ECONOMIC RESEARCH 1050 Massachusetts Avenue Cambridge, MA 02138 March 2013

This paper was prepared for the American Economic Association session Reflections on the 100th Anniversary of the Federal Reserve, Alan Blinder, Chair. The authors would like to thank Charles Plosser and Vincent Reinhart for comments and suggestions. Forthcoming in American Economic Review Papers and Proceedings, May 2013. The views expressed herein are those of the authors and do not necessarily reflect the views of the National Bureau of Economic Research.

NBER working papers are circulated for discussion and comment purposes. They have not been peerreviewed or been subject to the review by the NBER Board of Directors that accompanies official NBER publications.

© 2013 by Carmen M. Reinhart and Kenneth S. Rogoff. All rights reserved. Short sections of text, not to exceed two paragraphs, may be quoted without explicit permission provided that full credit, including © notice, is given to the source.

Shifting Mandates: The Federal Reserve's First Centennial Carmen M. Reinhart and Kenneth S. Rogoff NBER Working Paper No. 18888 March 2013 JEL No. E02,E5,N1,N12,N2

ABSTRACT

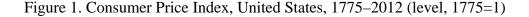
The mandate of the Federal Reserve has evolved considerably over its hundred-year history. From an initial focus in 1913 on financial stability, to fiscal financing in World War II and its aftermath, to a strong anti-inflation focus from the late 1970s, and then back to greater emphasis on financial stability since the Great Contraction. Yet, as the Fed's mandate has expanded in recent years, its range of instruments has narrowed, partly based on a misguided belief in the inherent stability of financial markets. We briefly discuss the active use in an earlier era of multiple instruments, including reserve requirements, credit controls and interest rate ceilings.

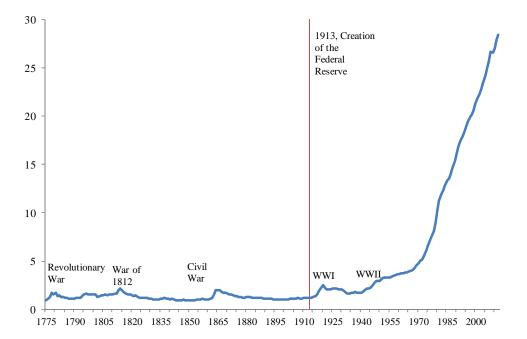
Carmen M. Reinhart Kennedy School of Government Harvard University 79 JFK Street Cambridge, MA 02138 and CEPR and also NBER carmen_reinhart@harvard.edu

Kenneth S. Rogoff Thomas D Cabot Professor of Public Policy Economics Department Harvard University Littauer Center 216 Cambridge, MA 02138-3001 and NBER krogoff@harvard.edu An Act To provide for the establishment of Federal Reserve banks, to furnish an elastic currency, to afford means of rediscounting commercial paper, to establish a more effective supervision of banking in the United States, and for other purposes. Federal Reserve Act, December 23, 1913.

After recurring bouts of financial panics and banking crises, and a particularly severe one in 1907, a clamor arose among policy circles and the business community that the United States was in need of serious banking and currency reform. Part of this reform would be the creation of an institution that would, when the system was threatened with periodic regional or national financial crises, provide the necessary liquidity to support the banks that were in duress—the socalled provision of an elastic currency. As the opening line of the Federal Reserve Act clearly articulates, financial stability took center stage in the initial mandate of the United States' central bank. While the Federal Reserve Act defined the supervisory duties of the Fed, there is no mention of a price stability mandate in the original version of the legislation. Indeed, the word inflation does not appear at all in the document. A full employment macroeconomic goal is not even remotely alluded to.

It is probable that in 1913, while financial panics were not uncommon, high inflation was still largely seen by the founders of the Fed as a relatively rare phenomenon associated with wars and their immediate aftermath. Figure 1 plots the US price level from 1775 (set equal to one) until 2012. In 1913 prices were only about 20 percent higher than in 1775 and around 40 percent lower than in 1813, during the War of 1812. Whatever the mandates of the Federal Reserve, it is clear that the evolution of the price level in the United States is dominated by the abandonment of the gold standard in 1933 and the adoption of fiat money subsequently. One hundred years after its creation, consumer prices are about 30 times higher than what they were in 1913. This pattern, in varying orders of magnitudes, repeats itself across nearly all countries.





Sources: Bureau of Labor Statistics, Historical Statistics of the United States, and Reinhart and Rogoff (2009).

In the next section, we sketch how the mandates of the Fed have morphed over time from a predominantly financial stability goal at its outset in 1913, to facilitating fiscal financing during WWII and its aftermath, to a higher emphasis on inflation stabilization and price stability from the late 1970s until the 2007 subprime crisis. Now, possibly, the pendulum is swinging back to place a greater weight on its initial mandate of financial stability, which policymakers and financial markets had come to take for granted during the post-war era.

In Section II we present evidence to suggest that across all these regimes, whether the mandate was financial stability, low inflation and full employment, or public debt monetization, short-term policy interest rates (prices) are usually not a sufficient statistic to characterize monetary or liquidity conditions at a point in time. As recently stressed in Schularick and Taylor (2012), we emphasize credit developments (quantities) to supplement interest rates and provide a comprehensive view of financial conditions.

Central banks in the US and elsewhere have multiple goals the likelihood of achieving these may be enhanced by having multiple instruments at their disposal. Policies, such as changes in reserve and margin requirements and a variety of credit measures that have been discarded as antiquated may find renewed favor in the post-crisis environment as part of the toolkit of the central bank in the US and other advanced economies. These instruments have continued to play a central role in defining monetary policy in many emerging markets to the present day. In principle, of course, other regulators can and should play a role, but the experience of overly narrowing the central bank's purview has not proved an entirely successful one.

I. Targets and Instruments: A 100-Year Timeline

At the risk of a gross simplification, the Federal Reserve's first centennial can be roughly divided into three subperiods. From its creation in 1913 until the 1930s its primary mandate was financial stability. The second phase was an era of "fiscal dominance" from the outset of World War II until the late 1970s (the 1951 Fed–Treasury accord notwithstanding), when the Fed facilitated fiscal financing in varying degrees, albeit often in the name of employment. From 1979, beginning with an aggressive inflation stabilization plan until the crisis of 2007, the third phase, (an independent Fed) was guided by a mandate of price stability and macroeconomic stabilization. It is premature to characterize the fourth phase ushered in by the 2007– crisis. Table 1, which shades the eras, provides highlights of this timeline and guides our discussion.

Our aim is not merely to recap the past but to draw some lessons for the future and better understand the present. With a cumulative output collapse of 31 percent from 1929 until 1933 and the number of banks operating cut roughly in half over 1925–1933, it is safe to conclude that

4

the early Federal Reserve failed miserably at meeting its initial mandate of financial stability.

This failure led to the establishment of the Federal Deposit Insurance Corporation (FDIC) and

Selected	Legislative/Regulation	Financial	Inflation	Real interest	Other
years	other	crisis	performance	rates	policy
1913	Fed created				
1914-1918	WWI-Capital controls	Equity crash	Peak 18%	-4.2% average	War bond drive
1919-1929	Liberal financial markets	Real estate crash	1.4% average	3.7% average	
1931	2,031 bank closures	Crisis peak	-9%	11.6%	
1932-1933	Glass-Steagall, FDIC created, end of		-5 to -10%	6.8-12.2%	1935-1937, reserve
	gold standard & capital controls				requirements double
1939-1945	WWII-Bretton Woods		Peak 12.9% peak		War bond drive &
	agreement, 1944-1945				credit controls.
1945	Financial repression & capital controls	Longest hiatus		-0.4% average	Ceiling on t-bills
	heavy regulation of finance, 1945-1980	in crises			
1951	Fed-Treasury Accord	US & worldwide,			Fed independence
		1945-1980			
1970s	Oil shocks		Peak 14%	-2.8 to 2%	
1978-1979	Humphrey Hawkins			0% average	Stabilization
	Full Employment Act				starts October 1979
1980-1986	Financial liberalization-interest	S&L crisis	13.5 to 1.9%	4.5 -6 %	Inflation
	ceilings eliminated				stabilization
2000-	Treasury purchases by foreign	Subprime onset	2.5% average	2% average	
	central banks skyrocket	2007		1981-2007	
2008-2012	QEs, Dodd Frank, return of			-1.6% average	Directed credit
	financial repression?				

m 1 1 1	0 1 1		1010 0010
Table 1.	Selected	Timeline:	1913-2012

Sources: Meltzer (2003), Reinhart and Rogoff (2009).

its supervision mandate. During the course of the 1930s a relatively laissez faire approach to financial markets (both domestically and internationally) gave way to a significant increase in the regulation of the financial industry and erected barriers to the international flow of financial capital that was the hallmark of the now-defunct gold standard. This wave of financial de-globalization, while somewhat more extreme, is not unlike the trends that have been set in motion by the recent crisis, especially in Europe. During this first era, the Fed did have multiple instruments at its disposal apart from setting interest rates. Unfortunately, some of these instruments of policy were employed procyclically. For example, reserve requirements were

doubled (from 13 to 26 percent) between 1935 and 1937 in the midst of the Depression (see Table 1).

While substantial public debts were accumulated during the 1930s (see Reinhart and Rogoff, 2009), there is nothing in US history to match the debt build up that would accompany WWII. For about four decades (1939–1978) the Fed would remain largely subservient to the Treasury. Interest rates were capped, credit ceilings remained in place through the early 1950s, and financial repression domestically and abroad ruled the day. Whatever distortions these policies may have led to in terms of the misallocation of resources, it is important to note that from 1945 until the late 1970s there were no systemic banking crises in the United States or elsewhere. Such a long uninterrupted period of tranquility was a new phenomenon in the history of finance. Ultimately, the sustained monetary policy accommodation combined with adverse supply shocks gave way to persistent inflation (see Figure 1) and ushered in the more recent era of an independent Fed with the restoration of price stability as its main mandate.¹

To understand the shift in mandate and focus of the Federal Reserve during 1979–2007, it is necessary to briefly review key features of its prior incarnations. The fact that the experience of the 1930s gave rise to other institutions that took on supervisory responsibilities helped pave the way, in principle, for the Fed to focus more of its energy on the goal of inflation and countercyclical macroeconomic stabilization in the modern era. It is notable that post WWII, the highly regulated financial markets with their intense home bias gave rise to only a few crises in advanced economies (especially in comparison to the panic-ridden pre-war era). This quietus facilitated the view in both academic and policy circles that advanced economies had outgrown

¹ It has to be noted that what was achieved in the era of the "great moderation" was inflation stability—not price stability—as Figure 1 makes plain.

severe financial crises, and that these were a phenomenon confined to the emerging markets. In an environment where other supervisory institutions and financial markets were thought to be monitoring risk, the Fed mandate eventually narrowed to emphasize inflation and unemployment. As the mandate became more focused, older instruments of monetary policy were discarded as distortionary and obsolete. Reserve and margin requirements as well as other policies designed to curb credit growth and leverage were relegated to history. Interest rate policy and communications strategies became the sole instruments of monetary policy.

In the next section, we suggest that irrespective of the changes in the Fed's mandates, credit aggregates merit a larger role in setting policy and gauging financial conditions— especially if financial stability regains a more prominent role in policy design.

II. Interest Rates and Credit

In the past three decades, the behavior and evolution of private credit has received comparatively little attention as an indicator of aggregate demand, inflationary pressures, or as a potential early warning of financial vulnerability. On the latter score, the key role of credit booms in anticipating financial crises in advanced economies since the late 19th century is extensively documented by Schularick and Taylor (2012). The evidence for emerging markets presented in Mendoza and Terrones (2012) is equally compelling; as they observe, not every credit boom ends in crisis but nearly all crises are preceded by credit booms.

Here we present evidence that across time and regimes ranging from the relatively globalized and laissez faire financial system of the "roaring 1920s" and pre-2007 crisis to the post-WWII financial repression era, the behavior of credit has provided valuable and complementary information about the "*de facto*" stance of monetary policy (or, more accurately, monetary or liquidity conditions) to that incorporated in the short-term policy interest rate. To

7

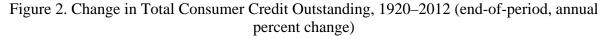
clarify, we follow the widely accepted convention that the intent to tighten/ease monetary policy is signaled primarily through an increase/decrease in policy interest rate(s) and that this intent defines "*de jure*" policy. Along those lines, Romer and Romer (1989) are more concerned with defining policy intent. Here we suggest that credit conditions may re-enforce the changes in the policy interest rate at a given point in time or they may counteract those changes. Thus *de facto* monetary or liquidity conditions may on occasion substantially differ from what might be perceived based on interest rates alone.

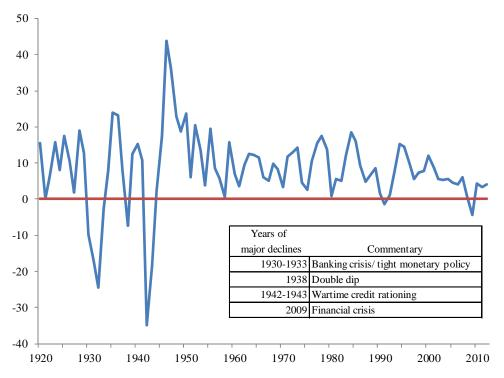
A. An illustration for consumer credit: 1919–2012

Given the depth of its equity, corporate bond, and commercial paper markets, the United States is considered to be the least bank-dependent economy in the world, at least when it comes to corporate finance. For households, however, banks play a dominant role in the US as they do in other countries. Hence, our focus on consumer credit here.² With a secular shift to an urban society since the early 20th century, household credit as a share of disposable income has risen steadily year after year, as part of what is often called financial deepening. As Figure 2 shows, since 1919 the nominal stock of consumer credit outstanding has shown substantial annual declines during only three episodes: the collapse of the banking system during the Great Depression, the credit rationing during World War II, and in 2009 at the height of the Subprime Crisis. While the most recent credit contraction is not as severe as the wartime or Depression credit collapses, a 4.3 percent decline in nominal consumer credit in 2009 is far removed from the 8.2 average yearly percent increase recorded over 1919–2012.

² Consumer credit was also the main target of the credit ceiling policies of the 1940s–1980.

Since, as shown in Figure 2, only 9 of the 93 annual observations show a contraction in consumer credit (and these 9 observations are clustered in three episodes), it will be more informative to describe credit conditions in terms of whether credit growth is accelerating or decelerating in a particular year. In addition, to describe whether monetary policy is tighter or more accommodative, we focus on the basis point change in interest rates in a given year. Since 1955 we use the federal funds rate, while the discount rate fills that role over 1913–1954.





Sources: Board of Governors of the Federal Reserve System, Historical Statistics of the United States, and Reinhart and Rogoff (2009).

Our aim is to assess year by year whether the signals coming from credit tend to reenforce or offset the signals coming from interest rates. A year when the policy rate is declining and credit growth is accelerating is counted as an observation of *unambiguous easing* as both indicators of monetary conditions re-enforce. With interest rates being the primary instrument, a year in which rates are falling but credit growth is unchanged or decelerating is counted as *mixed easing*. A *neutral to easier* observation comes from a year where the policy interest rate is unchanged but credit growth is accelerating. Symmetric definitions apply for tightening.

The results of this accounting exercise for 1921–2012 (92 years) are presented in Table 2.

Prior to examining the results, it is important to highlight some of the limitations of the exercise. First, whether credit is accelerating or decelerating, the data point reflects a final outcome; further analysis would be required to sort out whether the observed outcome primarily owes to supply or demand shifts. Second, we look at credit momentum and interest rate changes to characterize a particular year; their dynamic relationship is not explored. It is to be expected that sometimes rising interest rates will show up only in a deceleration in credit and only in the following year. Similarly, a credit boom in an overheated economy may lead to a deliberate policy tightening and rising policy interest rates that do not immediately gain traction in credit markets. Third, while interest rates are taken to be the primary instrument (really the only instrument in the post-1980s financial liberalization period), this was not always the case. Reserve requirement changes were also a part of the policy toolkit in an earlier era. Even more explicitly impacting credit was the past use of credit controls, as highlighted in Table 1. Credit controls were used during World War II, also in its immediate aftermath, and most recently in 1980 under President Carter.³

With these caveats in mind, we turn to the results presented in Table 2, which distributes the 92 annual observations into the seven buckets that range from *unambiguously tight* to

³ Interestingly, the use of credit controls following WWII and again in 1980 was decidedly motivated by inflation stabilization efforts rather that by concerns about rising leverage and its impact on financial stability.

unambiguously easy monetary or liquidity conditions. Note that less than a fourth (23 percent) of the observations fall into the two extreme *unambiguous* categories, where interest rates and credit both send the same signal. Furthermore, this pattern does not vary across regimes, whether the regime is defined by the primary goal of the Federal Reserve at the time or by the degree of international capital mobility and/or domestic financial regulation.

Over a quarter of the time, when declining interest rates were signaling a more accommodative monetary policy stance, credit was decelerating. This situation characterizes most of the post-2007 crisis years. In both 2008 and 2009 interest rates fell sharply, yet, quantitative easing notwithstanding, consumer credit growth decelerated sharply. As noted earlier, one cannot definitely apportion the observed deceleration in credit between, for example, a tightening of lending standards versus weak demand due to weak consumer balance sheets and recession.

Interest rate/credit combination	Number of	Share of
	years	years
Unambiguous easing:	8	8.7
Declining interest rates and accelerating credit growth		
Mixed easing:	25	27.2
Declining interest rates and unchanged/decelerating credit growth		
Neutral to easier:	12	13.0
Unchanged interest rates and accelerating credit growth		
Neutral:	2	2.2
Unchanged interest rates and credit growth		
Neutral to tighter:	11	12.0
Unchanged interest rates and decelerating credit growth		
Mixed tightening:	21	22.8
Rising interest rates and unchanged/accelerating credit growth		
Unambiguous tightening:	13	14.1
Rising interest rates and decelerating credit growth		
Memorandum item:		
Total number of years for which there is credit and policy rate data	92	100
Sources: Board of Governors of the Federal Reserve System, Histori	cal Statistics of	the United
States, and Reinhart and Rogoff (2009).		

Table 2. Changes in Policy Interest Rates and Changes in Consumer Credit, 1921–2012

Jg011 (2009).

More than 23 percent of the time, rising policy interest rates are not accompanied by slowing credit (i.e., *mixed tightening* category). Several observations from the high inflation years of the 1970s fall in this bucket. Perhaps it owes to interest rate increases that were insufficient, only following or accommodating the rapid rise of inflation at that time. By contrast, Table 3, which lists the years where credit and the policy rate gave re-enforcing signals, flags the famous Volcker anti-inflation tightening that began in October 1979. The double signal also captures the now notorious procyclical tightening in 1931 that involved a 150 basis point increase in the discount rate alongside a 17 percent deceleration in credit growth, which also makes the list. Notably, all the dates of *unambiguous tightening* map well onto the NBER's dating of recessions, as these followed the policy change within one or two years. Years of *unambiguous easing* include 1933 and 1934 after the abandonment of the gold standard, 1983 (the Fed actually began lowering rates in August 1982), and the early 1990s. Recent years do not figure in this list.

Table 3. Years Where Credit and Interest Rates Signals Re-enforced

Unambiguous easing years: 1922, 1933, 1934, 1971, 1976, 1983, 1992, 1993 Unambiguous tightening years: 1926, 1931, 1953, 1956, 1957, 1966, 1969, 1974, 1979, 1980, 1995 and 2005

Source: Authors' calculations.

III. Policy Implications: Back to the Future

In the post-crisis environment, the Federal Reserve is likely to attach a greater weight to a financial stability objective than it had prior to the crisis—at least for some time. Since the price stability and full employment goals have not been set aside, we call attention to the fact that multiple policy goals usually call for multiple instruments. Yet over the past three decades both the academic literature and the policy practice have increasingly drifted to a world view where the short-term policy rate is a sufficient policy instrument. The theoretical underpinnings

supporting that view usually assume complete markets, an assumption that is particularly at odds with a post-crisis environment riddled with a broad assortment of frictions arising from both market failures and a steady stream of complex regulatory changes set in motion by the crisis. In that environment, policies such as changes in reserve and margin requirements and a variety of credit measures that have been discarded as antiquated may possibly re-emerge in some form as part of the toolkit of central banks in the US and other advanced economies, at least until a far more robust and effective regulatory superstructure is firmly in place. As just one example, if the Federal Reserve had greater capacity to impose reserve requirements, today's quantitative easing policies would hold less exit risks, and correspondingly could be employed more aggressively.

References

Meltzer, Allan. 2003. *A History of the Federal Reserve: Volume 1, 1913–1951*. Chicago: University of Chicago Press.

Mendoza, Enrique and Marco Terrones. 2012. "An Anatomy of Credit Booms and their Demise." NBER Working Paper 18379, September.

Reinhart, Carmen and Kenneth Rogoff. 2009. *This Time Is Different: Eight Centuries of Financial Folly*. Princeton: Princeton University Press, September.

Romer, Christina and David H. Romer. 1989. "Does Monetary Policy Matter? A New Test in the Spirit of Friedman and Schwartz." In *NBER Macroeconomics Annual 4*, edited by Olivier Jean Blanchard and Stanley Fischer, pp. 121–170.

Schularick, Moritz and Alan Taylor. 2012. "Credit Booms Gone Bust: Monetary Policy,
Leverage Cycles and Financial Crises, 1870–2008," *American Economic Review* 102 (April): 1029–61.